STATISTICAL INSTITUTE OF BELIZE



External Merchandise Trade January – February 2025





PRESENTATION OUTLINE



Imports, January to February 2025

Domestic exports, January to February 2025



Domestic exports by country of destination

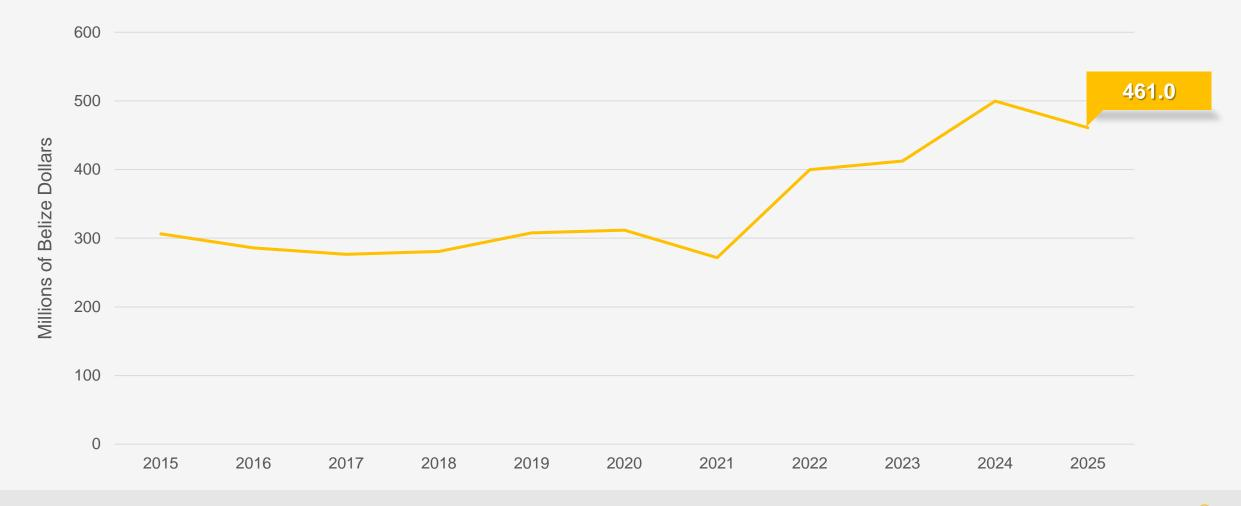


Balance of payments, 2019 - 2024



Questions and comments

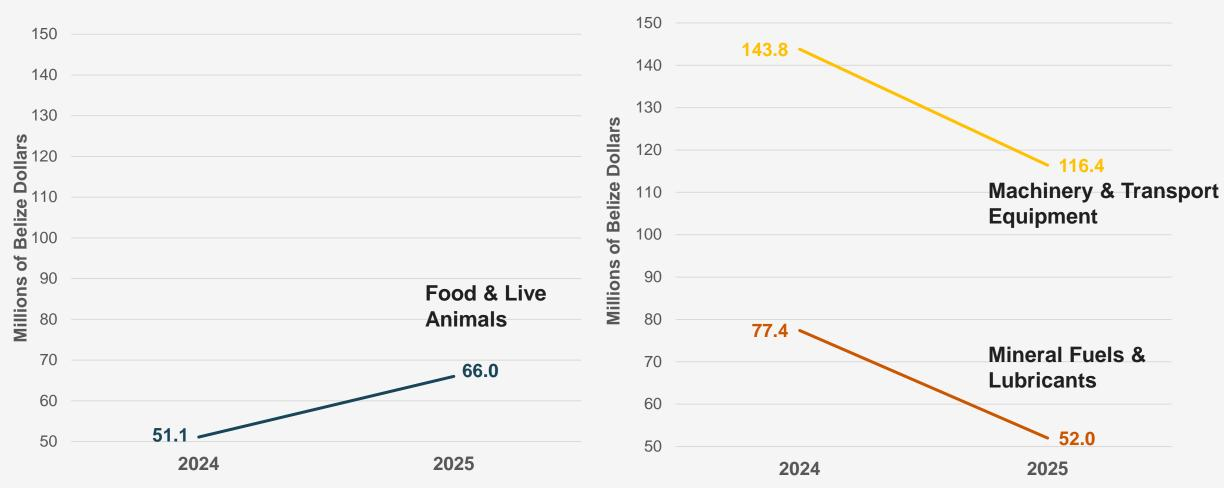
Merchandise imports January to February 2015 - 2025



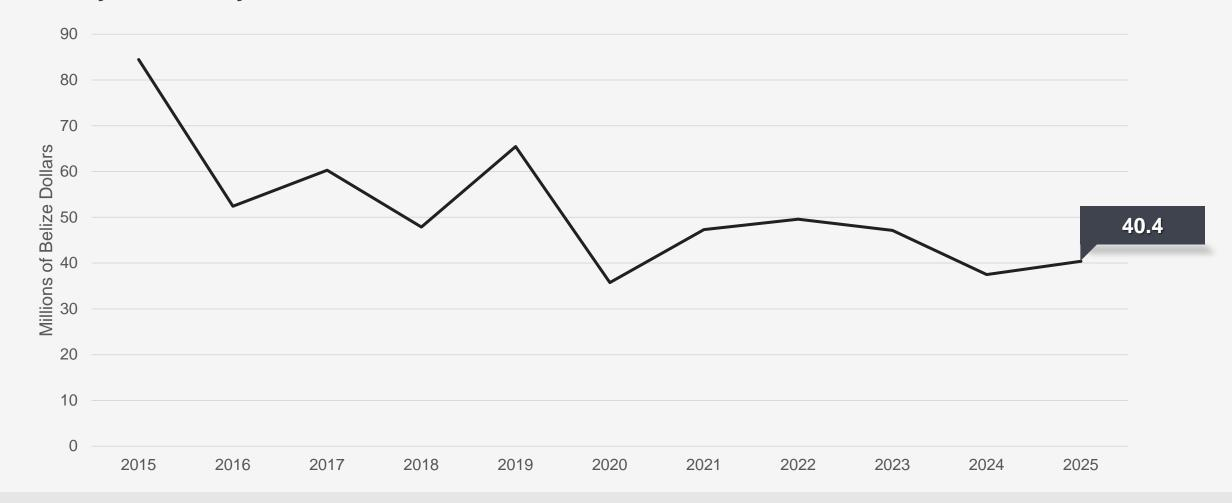
Total Merchandise Imports January - February 2025 \$461 MILLON \$38.8M | 7.8%

Top import increases Jan-Feb 2024 – Jan-Feb 2025

Top import decreases Jan-Feb 2024 – Jan-Feb 2025



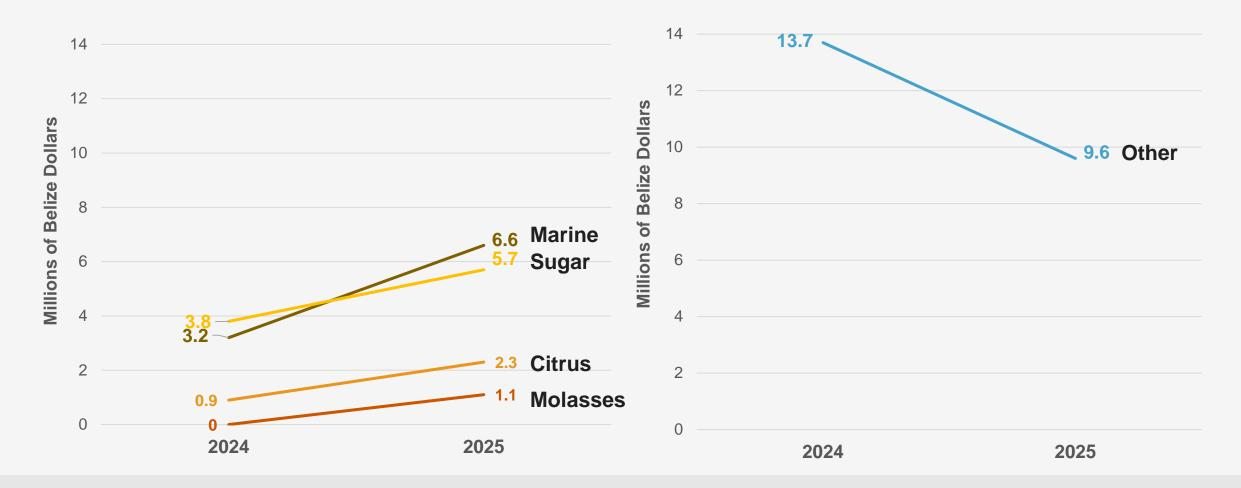
Domestic merchandise exports January to February 2015 - 2025



Total Merchandise Exports January - February 2025 \$40.4 MILLION \$2.9M | 7.7%

Top export increases Jan-Feb 2024 – Jan-Feb 2025

Top export decreases Jan-Feb 2024 – Jan-Feb 2025



Domestic Exports to the United Kingdom January – February 2025



10

Domestic Exports to the European Union January – February 2025

11



Domestic Exports to the United States Of America January – February 2025



Merchandise trade January – February 2025

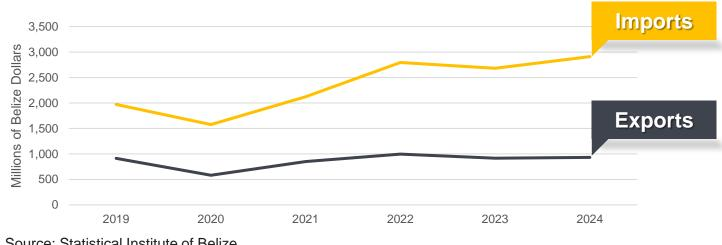
> TOTAL MERCHANDISE IMPORTS January – February 2025



TOTAL MERCHANDISE EXPORTS January – February 2025

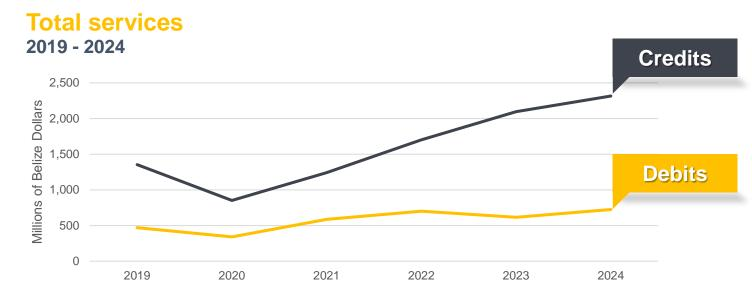


Merchandise trade balance 2019 - 2024



Merchandise Trade Deficit	
2019	2024
-1,058M	-1,976M

Source: Statistical Institute of Belize.



Net Inflows from Services	
2019	2024
885M	1,591M

Source: EBOPS, Central Bank of Belize

Follow us on social media



http://www.facebook.com/belizestatistics/ https://www.flickr.com/photos/belizestatistics/ https://www.instagram.com/belizestatistics/ https://www.youtube.com/channel/UCBHNJCdb0DY1GtPHh2KtvYA

Sign up to receive emails of our releases http://www.sib.org.bz/contact-us

For more information, visit our website http://www.sib.org.bz